ORIGINAL ARTICLE

BIOMEDICAL RESEARCH IN THE MIDDLE EASTERN COUNTRIES: UPDATE AND INSIGHT USING SCIMAGO JOURNAL RANK INDICATOR

Faris QB Alenzi, Mahmoud Lotfy*, Wasam Nasif**, Mohamed El-Shahat**, Hasan Abusini*, Mohamed Alenazi***, Fawwaz A Alenazi[†], Waleed G Tamimi^{††}, Mohamed L Salem^{†††}
College of Applied Medical Sciences, Prince Salman University, Al-Kharj, Saudi Arabia, *Gene Eng and Biotech Res Inst, Minuffya University,

College of Applied Medical Sciences, Prince Salman University, Al-Kharj, Saudi Arabia, *Gene Eng and Biotech Res Inst, Minufiya University, Sadat City, Minufiya, Egypt, **Dept of Applied Medical Sciences, Jouf University, Qurayat, Saudi Arabia, **King Fahad Security College, Riyadh, Saudi Arabia, †Department of Pathology and Laboratory Medicine, King Abdulaziz Medical City, Riyadh, Saudi Arabia, ††Zoology Department, Faculty of Science, Tanta University, Egypt

Background: There is a dire need in the Arab world and Middle Eastern countries to reform the higher education, research policy and planning for improving the quality to meet the needs of modern society. The impact factor (IF) was developed in the 1960s by Eugene Garfield of the Institute for Scientific Information (ISI) in the USA. It has been extensively used for more than 40 years. The SCImago Journal Rank (SJR) indicator belongs to this new family of indicators based on eigenvector centrality was introduced since 2007. The SJR indicator is a size-independent metric aimed at measuring the current 'average prestige per paper' of journals for use in research evaluation processes. Methods: We present the status of the biomedical scientific research in the Middle Eastern countries through the newly developed SJR indicator showing some of the proposed ways that clearly can be applied for enhancing and development of that field in the Middle Eastern countries. Results: During the period from 1996 to 2008, Northern America, Western Europe and Asiatic region are the major contributors of the scientific research Worldwide. In the Middle East, the prominent two main Arab countries are Egypt and Saudi Arabia, nevertheless, they need more planned strategies for optimal contribution to their Middle East, Arab region and the World, despite the tangible achievements of the Arab states in the higher education and scientific research during the last decade. Conclusion: The SJR is seemingly satisfactory for ranking the countries for their scientific contribution and impact.

Keywords: Biomedical Research, Middle East, SJR

INTRODUCTION

One of the major functions of academic journals is to contribute to the evaluation of research activities and scientists. Invented more than 40 years ago, the ISI impact factor (IF) became the most important indicator of the quality of journals^{1–3}, in spite of well-known problems and critics such as the over-representation of English-language journals. Since 2007, the new SCImago Journal Rank Indicator (SJR) offers an alternative to the IF. SJR applies the Google algorithm (PageRank) to the journals of the SCOPUS bibliographic database that indexes more journals than ISI Web of Science. The results of a recent study of 368 French journals with IF and/or SJR are in favor of the usage of the new indicator, at least as a complement to the IF. SCOPUS covers much better the medical and pharmacological sciences. French titles become visible on an international level through SJR than through IF. The SJR is more interesting and representative of the French academic journal publishing market than the IF.⁴

The IF can be calculated by dividing the number of citations in a given year per the number of source articles in the previous two years. The source articles include all original research, case reports and reviews. Letters (except in some cases where original work is published in the form of letters), opinions,

editorials and opinion pieces are not included in the denominator, but are included in the numerator. In the case of both the numerator and denominator, the only journals that are considered are those included in the ISI indices. The index was developed for a particular purpose, namely to inform decisions about what journals should be included in the Sciences Citation Index. However, its use has expanded enormously. It is now used to evaluate the quality of specific articles in a journal, and even the work of the authors of papers published in the journal. Decisions about promotion, appointment and research funding are informed by the IF of the journals in which the applicant has published.⁵ Opposition to the use of the IF has been growing, there are a number of technical objections to the use of the IF to assess the quality of papers or their authors. The most obvious is that the ISI database includes only a very small percentage (less than 4%) of scientific journals published worldwide.⁶⁻⁹ The IF refers to a mean, it does not follow that the impact of a particular paper in a journal correlates to the IF of that journal. Indeed, the overwhelming majority of citations to a particular journal are generated by a small proportion of papers in that journal. In the case of the journal Nature, for example, an analysis of citations in 2004 to papers published in the previous two years concluded that 89% of the citations were to just 25% of the papers. 10 Others,

while fully aware of the shortcomings of the IF, propose a more conservative response, in which the IF is modified to address some of these challenges, for example by extending the two year period for citations to five years. Some argue that such bibliometric measures are necessary to work towards a situation where there are fewer journals, containing fewer papers that are of higher quality. ¹¹

The main characteristics of the SJR indicator that it covers more than 18296 journal using SCOPUS database published in 50 language with 27 subject areas, 295 subject categories, the access is open, self citation is not included in the calculation and the update is daily. ¹² We present the status of scientific research in the Middle Eastern countries through the newly developed SJR indicator showing some of the ways that clearly can be applied for enhancing and development of that field in the Middle Eastern countries.

MATERIALS AND METHODS

The SCImago Journal & Country Rank is a portal that includes the journals and country scientific indicators developed from the information contained in the SCOPUS® database (Elsevier BV). These indicators can be used to assess and analyze scientific domains. This platform takes its name from the SCImago Journal Rank (SJR) indicator, developed by SCImago from the widely known algorithm Google PageRankTM. This indicator shows the visibility of the journals contained in the SCOPUS® database from 1996. SCImago is a research group from the Consejo Superior de Investigaciones Científicas (CSIC), University of Granada, Extremadura, Carlos III (Madrid) and Alcalá de Henares. dedicated to information analysis, representation and retrieval by means of visualisation techniques. Their web site http://www.scimagojr.com. The obtained data and ranking were generated using this site and the persons interested in the SJR calculations can easily be obtained as described earlier (SCImago Research Group).¹³ The H index is a country's number of articles (h) that have received at least h citations. It quantifies both country scientific productivity and scientific impact and it is also applicable to scientists, and journals.

RESULTS

The obtained data showed that during the period from 1996 to 2008, Northern America, Western Europe and Asiatic region are the major contributors of the scientific research Worldwide (Figure-1). According to the total published documents in the same period, the ranking of some World countries are listed in Table-1. The USA is being the top country for research production, being also the first country in the World having the highest H index following by the United Kingdom (Table-2). H index causes some countries with high published documents to occupy a later order.

The outstanding two countries from the Arab world being occupy a main position in the Middle East are Egypt and the Saudi Kingdom. The relative total number of documents published in the period from 1996 to 2008 in the different areas of scientific research for Middle East countries (Table-3), medical scientific research (Table-4), biological and agricultural research (Table-5), and biochemistry, genetics and molecular biology (Table-6). The relative H index for some countries in the above mentioned research area is illustrated in Figure-2, in addition to the immunology and microbiology. It worth noting that H index makes Egypt and Saudi kingdom to occupy the second and third order interchangeably in most of research areas despite the presence of another country with higher research publications (Figure-2).

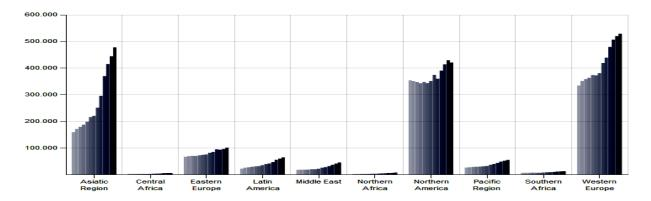


Figure-1: The scientific research in the different parts of the world. The columns represented the total documents per years from 1996 to 2008 beginning from left to right. The figure shows that the Northern America, Western Europe and Asiatic region are the major contributors. Eastern Europe, Latin America, Pacific Region, Middle East and Africa are the minor contributors.

Table-1: The order of some countries of the world arranged according to the total number of documents published from 1996 to 2008

published from 1996 to 2008 Citable Self-Citations										
Country	Document	document	Citations	Citations	Per documents	H Index				
United States	4.307.536	4.093.725	72.315.171	33.964.623	17,29	1.023				
United Kingdom	1.242.464	1.149.767	17.140.454	4.282.684	14,78	619				
Japan	1.220.415	1.197.781	11.953.831	3.783.244	10,12	480				
China	1.217.169	1.210.267	3.969.504	2.038.379	4,61	237				
Germany	1.132.583	1.093.560	14.435.211	3.952.207	13,46	542				
France	822.978	793.722	9.987.207	2.409.794	12,88	497				
Canada	628.843	603.080	8.371.847	1.721.035	14,84	483				
Italy	608.338	581.455	6.809.577	1.656.582	12,29	432				
Spain	448.240	424.983	4.373.765	1.166.471	11,07	338				
Russian Federation	405.278	402.933	1.778.817	558.282	4,42	239				
Australia	400.860	379.694	4.709.170	1.046.069	13,40	368				
India	391.687	375.928	1.974.974	685.821	5,77	202				
Netherlands	346.852	332.278	5.348.158	957.715	16,88	418				
Korea	318.480	314.108	2.076.627	500.633	8,14	224				
Sweden	249.888	241.935	3.820.670	682.671	16,20	372				
Switzerland	247.319	237.718	4.178.226	618.639	18,60	422				
Brazil	235.216	229.522	1.509.255	479.730	7,93	212				
Taiwan	233.198	228.847	1.514.306	394.815	7,88	187				
Poland	209.076	206.022	1.250.544	359.402	6,61	208				
Belgium	188.150	181.079	2.462.076	398.841	14,41	323				
Turkey	170.616	162.296	821.820	243.162	6,03	139				
Austria	130.299	124.708	1.590.326	245.409	13,56	281				
Denmark	129.590	125.332	2.075.889	327.844	17,21	303				
Finland	124.184	121.358	1.714.200	310.191	15,10	273				
Greece	109.208	104.584	846.382	171.631	9,27	179				
Hong Kong	103.227	99.733	929.992	172.769	10,31	196				
Mexico	95.770	93.880	658.587	150.985	7,93	160				
Norway	94.353	91.449	1.169.109	205.450	13,86	238				
Czech Republic	93.138	91.810	612.547	157.122	7,33	164				
Singapore	81.836	79.620	653.021	104.404	9,37	166				
New Zealand	80.095	76.129	873.347	153.529	12,27	205				
Ukraine	74.248	73.856	241.875	72.497	3,31	102				
Argentina	73.427	71.725	587.707	137.155	8,68	153				
Portugal	72.569	70.842	590.081	130.068	9,97	158				
Hungary	72.080	70.330	633.534	118.928	9,37	183				
South Africa	71.514	67.905	546.572	126.091	8,49	158				
Ireland	58.350	55.342	624.904	79.134	13,14	192				
Egypt	47.344	46.693	224.421	52.239	5,31	91				
Romania	41.793	41.408	175.079	43.139	5,00	96				
Thailand	41.637	40.776	257.805	48.023	8,27	115				

Table-2: The order of some countries of the world countries arranged according to their H. Index according to published documents in the period from 1996 to 2008

Country	H Index	Country	H Index	Country	H Index	Country	H Index	Country	H Index
United States	1.023	Australia	368	Brazil	212	Czech Republic	164	Ukraine	102
United Kingdom	619	Spain	338	Poland	208	Mexico	160	Slovenia	101
Germany	542	Belgium	323	New Zealand	205	Portugal	158	Bulgaria	97
France	497	Denmark	303	India	202	South Africa	158	Venezuela	97
Canada	483	Austria	281	Hong Kong	196	Argentina	153	Kenya	96
Japan	480	Finland	273	Ireland	192	Turkey	139	Romania	96
Italy	432	Russian Fed.	239	Taiwan	187	Chile	138	Croatia	92
Switzerland	422	Norway	238	Hungary	183	Thailand	115	Egypt	91
Netherlands	418	China	237	Greece	179	Slovakia	110	Puerto Rico	90
Sweden	372	South Korea	224	Singapore	166	Iceland	109	Estonia	90

Table-3: The order of Arab Middle Eastern countries arranged according to the total number of documents published in the period from 1996 to 2008 in the different areas of scientific research

Country	Document	Citable document	Citations	Self- Citations	Citations Per documents	H Index
Egypt	47.344	46.693	224.421	52.239	5,31	91
Saudi Arabia	26.645	25.525	127.024	18.348	5,07	86
Jordan	10.685	10.546	43.138	7.683	4,91	51
Emirates	8.846	8.493	38.872	5.308	5,59	56
Kuwait	8.655	8.482	45.517	7.746	5,61	58
Lebanon	7.488	7.002	41.965	4.828	7,39	63
Oman	4.217	4.023	18.205	2.686	5,24	42
Syria	2.162	2.125	12.783	1.836	7,15	40
Qatar	2.140	2.044	5.931	617	3,64	26
Iraq	2.011	1.914	5.033	653	3,26	25
Bahrain	1.898	1.776	5.430	696	3,72	26
Palestine	1.267	1.241	4.998	893	5,82	27
Yemen	760	739	3.231	378	5,09	26

Table-4: The order of Arab Middle Eastern countries arranged according to the total number of documents published in the period from 1996 to 2008 in the area of medical scientific research

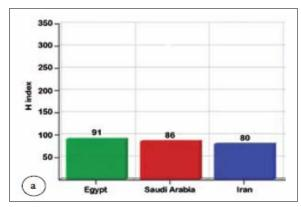
Country	Document	Citable document	Citations	Self-Citations	Citations Per documents	H Index
Saudi Arabia	9.892	8.928	52.408	6.514	5,45	68
Egypt	6.948	6.538	43.025	4.627	7,49	63
Lebanon	3.244	2.798	18.517	1.736	7,25	48
Kuwait	2.441	2.315	13.651	1.663	6,02	38
Emirates	2.124	1.883	11.149	1.082	5,92	37
Jordan	2.104	2.007	9.214	850	5,10	35
Oman	1.225	1.064	4.631	433	4,47	24
Qatar	844	775	2.007	216	3,75	18
Bahrain	844	736	2.024	309	3,12	18
Iraq	686	610	1.850	230	3,51	20
Syria	305	281	2.016	256	8,61	22
Yemen	261	242	826	108	3,65	14
Palestine	212	198	831	179	7,54	14

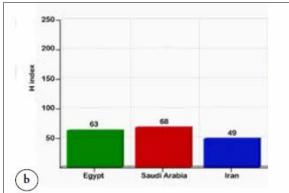
Table-5: The order of Arab Middle Eastern countries arranged according to the total number of documents published in the period from 1996 to 2008 in the areas of biological and agricultural scientific research

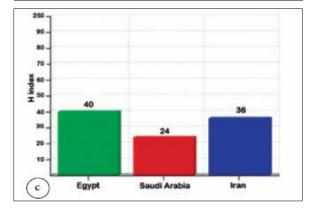
Country	Document	Citable document	Citations	Self-Citations	Citations Per documents	H Index
Egypt	4.509	4.477	22.232	3.184	5,62	40
Saudi Arabia	1.442	1.435	5.030	749	3,74	24
Jordan	1.200	1.197	5.419	931	5,38	27
Syria	810	805	5.582	1.003	7,75	33
Emirates	634	631	3.159	545	5,48	18
Oman	523	517	2.670	520	5,67	20
Lebanon	462	454	2.359	358	5,99	20
Kuwait	443	442	2.477	436	5,85	21
Iraq	172	169	602	54	4,22	11
Bahrain	107	104	388	46	4,32	10
Qatar	92	91	329	32	4,99	10
Palestine	84	83	387	46	9,79	10
Yemen	72	71	491	27	7,78	13

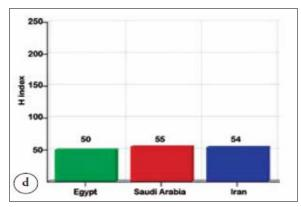
Table-6: Order of Arab Middle Eastern countries arranged according to the total number of documents published in the period from 1996 to 2008 in the areas of biochemistry, genetics and molecular biology scientific research

		Citable			Citations	
Country	Document	document	Citations	Self-Citations	Per documents	H Index
Egypt	4.045	3.982	28.709	4.981	8,13	50
Saudi Arabia	1.983	1.920	19.421	1.929	10,19	55
Emirates	859	836	8.611	1.234	11,34	39
Kuwait	815	784	7.502	1.008	9,86	37
Jordan	798	787	4.920	745	7,48	30
Lebanon	631	588	7.932	576	15,81	42
Oman	233	225	1.699	228	8,92	20
Syria	184	181	1.928	182	12,70	23
Iraq	123	121	408	37	4,47	11
Qatar	105	97	532	39	6,33	13
Palestine	93	91	478	54	8,88	12
Bahrain	83	81	511	45	7,75	10
Yemen	40	40	267	18	9,33	9









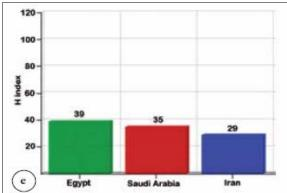


Figure-2: Comparison between some Middle Eastern countries in the H index for the total period from 1996 to 2008 in different areas of scientific research (a), medicine (b), biological and agricultural sciences (c), biochemistry, genetics and molecular biology (d) and immunology and microbiology (e).

DISCUSSION

This is the first report worldwide to use SJR indicator in deduction the status of scientific research in Middle Eastern countries. The SJR is having many advantages; the best criterion is the simplicity of the web site use and the open access. The obtained data showed that there is a

significant problem in the scientific research in the Middle Eastern countries despite the major achievement of the Arab World in the last 10 years.

Higher education constitutes the best and most accurate model of the system which is highly appreciated by the citizen in the world. It is one of the components of the educational apparatus. More importantly, its primary function is to produce and provide advanced scientific knowledge, as well as ensure methodological training for specialised medium and high-ranking executives. Further, higher education strongly represents the scientific research aspiration towards progress and building a better future. The scientific research is an essential component for any country to achieve sustainable and global development. Many studies indicated that the decline in higher educational scientific research of Middle Eastern countries and Arab world because of the lack of resources along with the abuse of those available, the lack of a motivation for research, the lack of a strategic plan for research, the poor economic condition of university staff, and the decrease of its funding.¹⁴

The above mentioned problems can be solved firstly by running of a national policy that comprises introducing a strategic plan defining priorities according to social needs. Secondly, restructuring the scientific research pattern by launching unique autonomous research centers committed to academia, development of standards of excellence for research centers which undergo regular internal and external inspection, and accreditation of eminent research centers. Thirdly, search for untraditional funding including the cooperation between the public and private sectors, development of scientific research management and training personnel so as to be able to follow up and respond to funding organizations, and training researchers to compose competitive scientific projects submitted to different funding organizations. Fourthly, enhancing research innovation through coming up with original ideas that solve real problems endangering society, developing creativity-enhancing curricula, developing academic research ethics code, and encouraging researchers to pursue international publishing and patent inventions. And lastly, developing accredited performance indicators for both researchers and research institutions. 15

In conclusion, the SCImago journal rank indicator is a novel tool for the ranking of scientific journals and countries that may challenge the established premiership of the journal IF in ranking scientific journals. It provides unrestricted access, is based on a larger source journal database, and focuses on the quality

of citations that a journal receives by other journals, rather than the absolute number. However, the extension of its applications should be handled with care after concise examination and validation, the case with all the bibliometric measures. Moreover, in the Middle East, the prominent two main Arab countries in the scientific research are Egypt and Saudi Arabia, nevertheless, they need more planned strategies for optimal contribution to their Middle East, Arab region and the World, despite the tangible achievements of the Arab states in the higher education and scientific research fields during the last decade (UNSECO report). ¹⁶

REFERENCES

- Garfield E. The history and meaning of the journal impact factor. JAMA 2006;295:90–3.
- Garfield E. How can impact factors be improved? BMJ 1996;313:411–3.
- Garfield E. Citation analysis as a tool in journal evaluation. Science 1972;178:471–9.
- Schöpfela J, Prostb H. Le JCR facteur d'impact (IF) et le SCImago Journal Rank Indicator (SJR) des revues françaises: une étude (comparative comparison of SCImago Journal Rank Indicator (SJR) with JCR journal impact factor (IF) for French journals). Psychologie Française 2009;54(4):287–305.
- Flisher AJ. Does the impact factor have too much impact? S Afr Med J 2009;99(4):226–8.
- Kurmis AP. Understanding the limitations of the journal impact factor. J Bone Joint Surg 2003;85-A:2449–54.
- Whitehouse GH. Impact factors: facts and myths. Eur Radiol 2002;12:715–7.
- Lankhorst GJ, Franchignoni F. The 'impact factor' –an explanation and its application to rehabilitation journals. Clin Rehabil 2001;15:115–8.
- Seglen PO. Why the impact factor of journals should not be used for evaluating research. BMJ 1997;314:498–502.
- Campbell P. Escape from the impact factor. Ethics Sci Environ Polit 2008;8:5.
- 11. Hobbs R. Should we ditch impact factors? BMJ 2007;334:569.
- Falagas, ME, Kouranos VD, Arencibia-Jorge R, Karageorgopoulos DE. Comparison of SCImago journal rank indicator with journal impact factor. FASEB J 2008;22:2623–8.
- SCImago Research Group. Description of SCImago Journal Rank Indicator. Retrieved April 16, 2010, from http://www.scimagojr.com/SCImagoJournalRank.pdf and the SJR indicator: A new indicator of journals' scientific prestige. Retrieved from http://arxiv.org/ftp/arxiv/papers/0912/ 0912.4141.pdf
- bin Tareef A. Scientific research in Jordanian higher education institutions: an evaluation of the status and obstacles. J Instructional Psychol June 2009.
- Badr AZ, EI-Nazer H, EI-Tayeb M. Practical solutions of scientific research problems in Egypt. J Egypt Wom Dermatol Soc 2009:6:1–2.
- A decade of higher education in the Arab States: achievements & challenges. Regional report for UNESCO regional bureau for education in the Arab States, Beirut, Lebanon, June 29, 2009. pp 1–58.

Address for Correspondence:

Dr. Faris Q. Alenzi, Department of Medical Laboratory Sciences, College of Applied Medial Sciences, Al-Kharj University, PO Box 422 Al-Kharj 11942, Saudi Arabia. **Fax:** (+966 1) 545 4586

Email: fqalenzi@ksu.edu.sa